# Kajaria

Corporate Presentation

July 2022

#### **Contents**

- **Global Tile Industry**
- **Indian Tile Industry**
- Kajaria Ceramics overview
- **Financials**
- **Shareholding Pattern**

## **Production Trend for Top Ten Countries**

(	ſ	V	li	ľ	ic	)	n	S	q	n	1	١

		CY16	CY17	CY18	CY19	CY20			
	CHINA	10,265	10,146	9,011	8,225	8,474	<b>→</b> 5		
•	INDIA	955	1,080	1,145	1,266	1,320 -	<b>&gt;</b> 8		
<b>(</b>	BRAZIL	871	867	872	909	840			
*	VIETNAM	485	560	602	560	534			
Φ	SPAIN	492	530	530	510	488			
6	IRAN	340	373	383	398	449			
C*	TURKEY	330	355	335	296	370			
	ITALY	416	422	416	401	344			
	INDONESIA	360	307	383	347	304			
103	EGYPT	250	300	300	300	285			
	OTHERS	2,079	2,474	2,580	2,615	2,685			
TOTAL WORLD PRODUCTION		17,110	17,414	16,557	15,827	16,093			

## Consumption Trend for Top Ten Countries

(Million Sq.m)

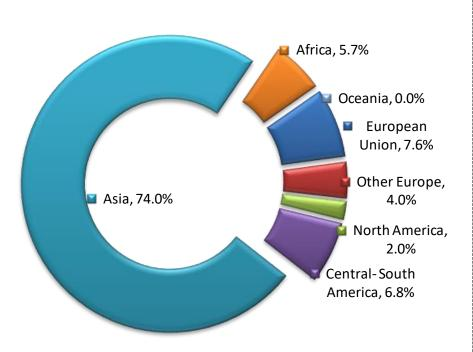
	CY16	CY17	CY18	CY19	CY20
CHINA	9,245	9,244	8,163	7,453	7,859
INDIA	785	861	876	910	885
BRAZIL	789	765	775	802	829
VIETNAM	412	580	542	467	400
INDONESIA	369	336	450	413	357
USA	274	284	289	273	264
MEXICO	235	242	236	238	242
C* TURKEY	239	251	236	185	241
SAUDIARABIA	248	203	176	190	238
EGYPT	215	252	236	239	237
OTHERS	3,516	3,658	3,819	4,080	4,483
OTAL WORLD CONSUMPTION	16,859	17,229	16,426	15,650	16,035

India's consumption declined by 3% as compared to the previous year.

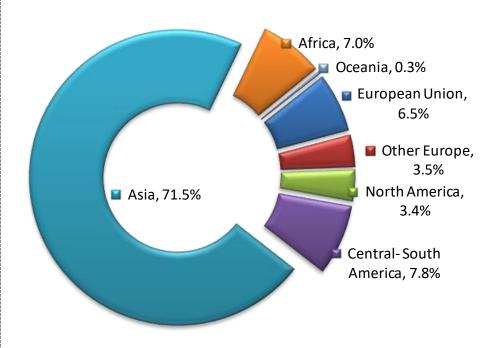


## World Production & Consumption (CY20)

#### **Production**



#### **Consumption**





## Indian Tile Industry

- Indian tile production is 1,320 million sq. mtr. as of CY20 increased by 4.3% over previous year.
- Indian tile consumption is 885 million sq. mtr. as of CY20
   -declined by 2.7% over previous year.
- Export grown from 360 MSM in CY 2019 to 437 MSM in CY 2020.
- Industry size is estimated to be ~Rs. 33,700 crore as of FY22. Out of this, domestic consumption is ~Rs.21,000 crore and exports constitutes ~ Rs.12,700 crore.

## Kajaria Ceramics - Overview

'Kajaria' is the largest manufacturer of ceramic/vitrified tiles in India and the 8<sup>th</sup> largest in the world. It has an annual manufacturing capacity of 82.80 million sq. meters presently, distributed across eight tile plants - one at Sikandrabad (UP), one at Gailpur (Rajasthan), one at Malootana (Rajasthan), three at Morbi (Gujarat) and one at Vijaywada and one at Srikalahasti (Andhra Pradesh).

#### Our Journey - No 1 Ceramic Tile Company in India and8th Largest in world

- Started production in Aug 1988 at Sikandrabad (UP) with 1 MSM p.a.
- Current Capacity 8.40 MSM p.a. of glazed vitrified tiles.
- Commissioned 2nd plant in March 1998 at Gailpur (Rajasthan) with a capacity of 6 MSM p.a.
- > Current Capacity is 34.30 MSM p.a. of ceramic wall and floor tiles and glazed vitrified tiles.

#### Subsidiaries - Tiles:

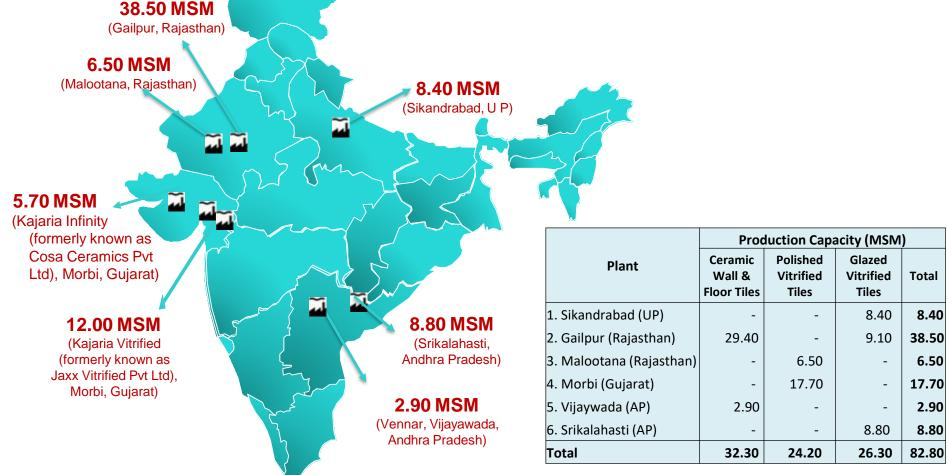
- 2012: Kajaria Vitrified (foreraly known as Jaxx Vatified Pvt Ltd) (87.37% stake), Morbi, Gujarat : 7.60 MSM p.a. polished vitrified tiles.
- ➤ 2012: Vennar (51% stake), Vijayawada, Andhra Pradesh : 2.90 MSM p.a. ceramic wall & floor tiles.
- 2012: Kajaria Infinity (formerly known as Cosa Ceramics Pvt Ltd) (stake increased from 51% to 65.56% till June 22), Morbi, Gujarat: 5.70 MSM p.a. of polished vitrified tiles.
- Commissioned 3rd plant in Jan 2016 at Malootana (Rajasthan) with a capacity of 6.50 MSM p.a. of polished vitrified tiles.
- Commissioned 4th Plant in Sep 2019 at Srikalahasti (Andhra Pradesh) with a capacity of
   5 MSM p.a. of glazed vitrified tiles.
- In April 2022, commissioned another unit at Kajaria Vitrified (Morbi, Gujarat) with a capacity of 4.40 MSM p.a. of ceramic floor tiles taking total capacity to 12.00 MSM.
- ➤ In May 2022, commissioned another unit at Srikalahasti (Andhra Pradesh) with a capacity of 3.80 MSM p.a. of value added glazed vitrified tiles taking total capacity to 8.80 MSM.
- In May 2022, commissioned another unit at Gailpur (Rajasthan) with a capacity of 4.20 MSM p.a. of glazed vitrified tiles taking total capacity to 38.50 MSM (ceramic 29.40 MSM and GVT 9.10 MSM).



## Geographical Spread of the Production Capacity

#### **ASSET OVERVIEW**

#### **Total Tile Capacity 82.80 MSM**



## Tile Manufacturing Facilities – Own Plants



Gailpur, Rajasthan



Sikandrabad, UP



Malootana, Rajasthan



Srikalahasti, AP

#### Tile Manufacturing Facilities - Subsidiaries Plants



Kajaria Vitrified, Gujarat (formerly known as Jaxx Vatified Pvt Ltd)



Kajaria Infinity, Gujarat (formerly known as Cosa Ceramics Pvt Ltd)



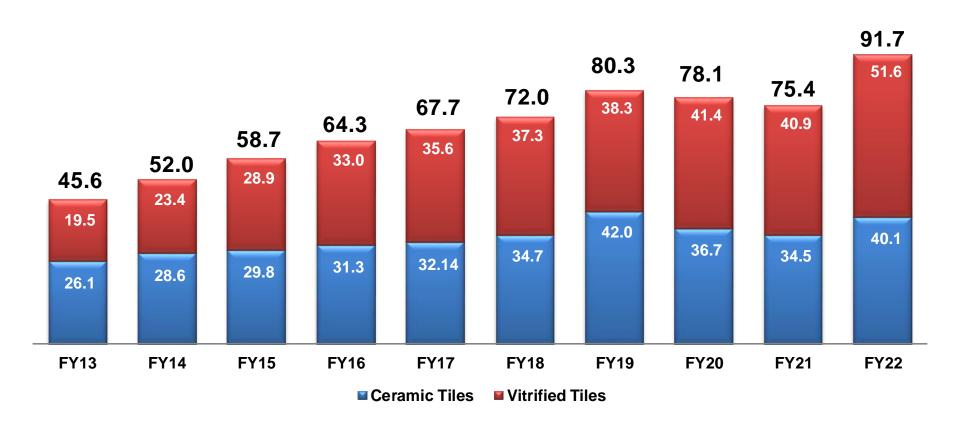
Kajaria Vitrified II, Gujarat (formerly known as Jaxx Vatified Pvt Ltd)



Vennar, Andhra Pradesh



## Tile sales growth (msm per annum)



## Expansions on card

#### A. Kajaria Bathware (Rajasthan)

Adding new capacity of 6 lakh pieces per annum at existing location in Gailpur, which will increase the capacity to 16 lakh pieces per annum. Estimated cost for this expansion is Rs. 5 crore approx. This expansion is expected to be completed by July 2022.

#### B. Kerrovit Global Pvt. Ltd. (Gujarat)

The Board in its meeting held on 21<sup>st</sup> January, 2022, had considered that Kajaria Bathware Pvt Ltd (KBPL), wholly owned subsidiary (WoS) to invest upto to Rs 80 crores in Kerovit Global Pvt Ltd (KGPL) to make KGPL as a WoS of KBPL and to set up a sanitaryware manufacturing facility having production capacity of 8 lacs pcs p.a. in the state of Gujarat. This expansion is expected to be completed by December 2023.

## **New Acquisition**

#### South Asian Ceramics Tiles Pvt.Ltd.

The Board has in its meeting held on 21<sup>st</sup> July 2022, approved acquisition of 51% stake in South Asian Ceramics Tiles Pvt. Ltd., Telangana by making investment of up to Rs. 28.50 crore. The Annual production capacity of South Asian Ceramics is 4.79 MSM ceramic floor tiles.

## Our Brand Ambassador Akshay Kumar







## Advertisement - Focused and Strategic











## Airport Branding More than 30 Airports Pan India










## Branding In Cricket Stadium







## **Distribution Network** Strong and loyal dealers all over the country







1700 + **Operative Dealers** 

#### Tiles display at dealers' showrooms















#### Diversification - Bathware

Kajaria Bathware is a subsidiary of Kajaria Ceramics Ltd, with 85% stake and remaining in 15% stake owned by Aravali Investment Holdings, Mauritius, a wholly-owned subsidiary of WestBridge Crossover Fund, LLC.



**Sanitaryware :** The plant is situated at Morbi (Gujarat) with production capacity of 7.50 lac pcs p.a.



**Faucet:** This facility is situated at Gailpur (Rajasthan) with production capacity of 1.00 million pcs p.a.

**'Kerovit'** Brand Ambassador **Anushka Sharma** 



## Manufacturing Facilities - Bathware Plants



Sanitaryware, Gujarat

Faucet Plant, Rajasthan

## Diversification - Plywood & Laminates

Kajaria Plywood Pvt. Ltd. - a wholly owned subsidiary of Kajaria Ceramics Limited offering wood panel products under the brand of KajariaPLY.



PLYWOOD: This product is manufactured using selective hardwood species (incl. Gurjan) along with Glued Core Protection technology in both BWP & MR grades.




BLOCKBOARD: This product comes with pinewood construction and hardwood veneers along with Glued Core Protection technology in both BWP & MR grades.



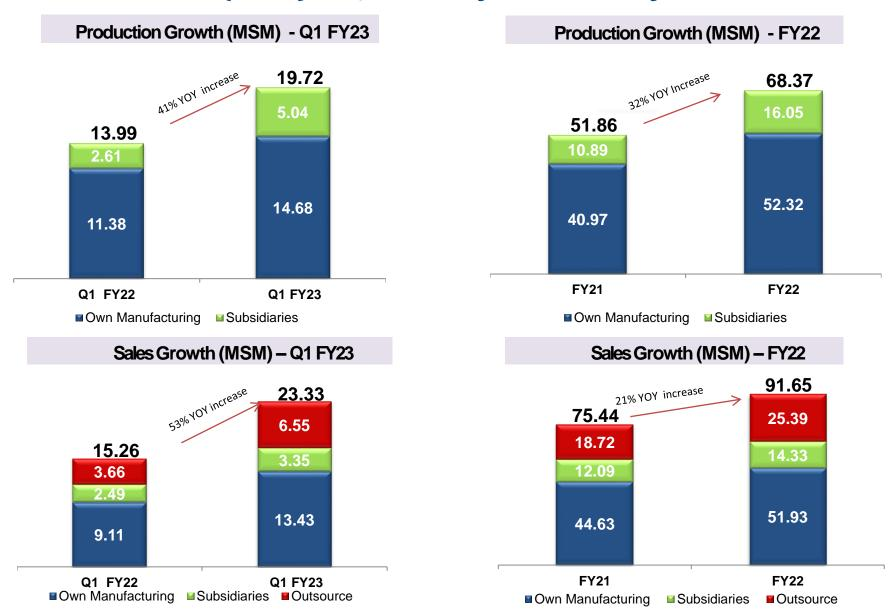
FLUSH DOOR: This product is available in both Pinewood & Hardwood construction and comes with unmatchable industry-first warranty coverage.

## **'Kajaria Ply'** Brand Ambassador **Ranveer Singh**





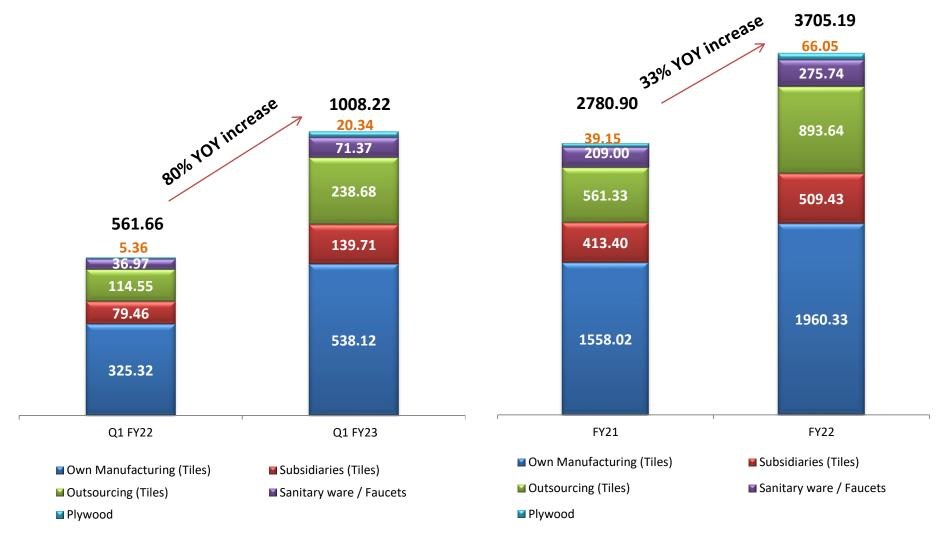
#### Volume Data (tiles) - Quarterly and Yearly



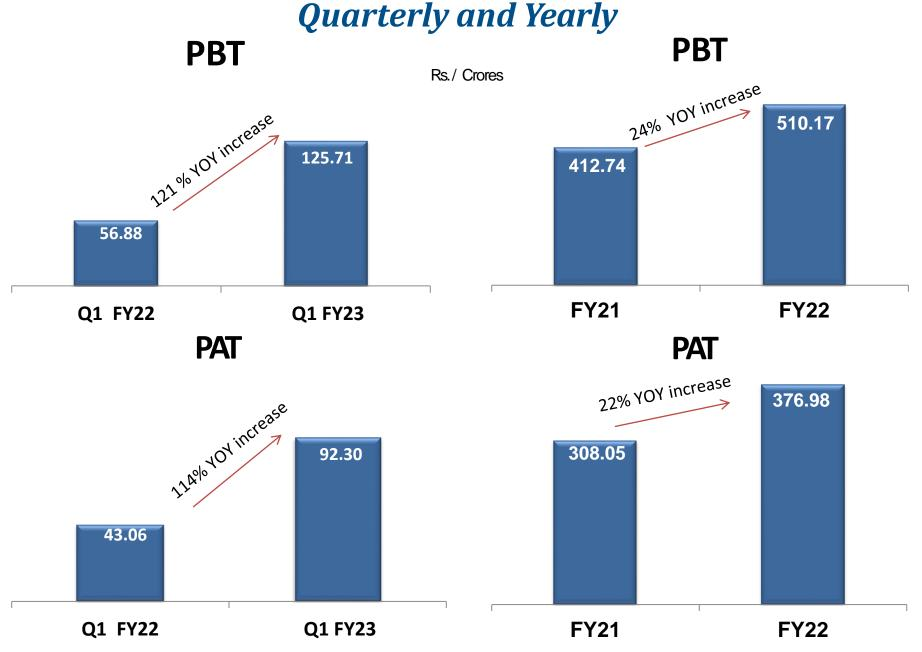


## Revenue Growth - Quarterly and Yearly

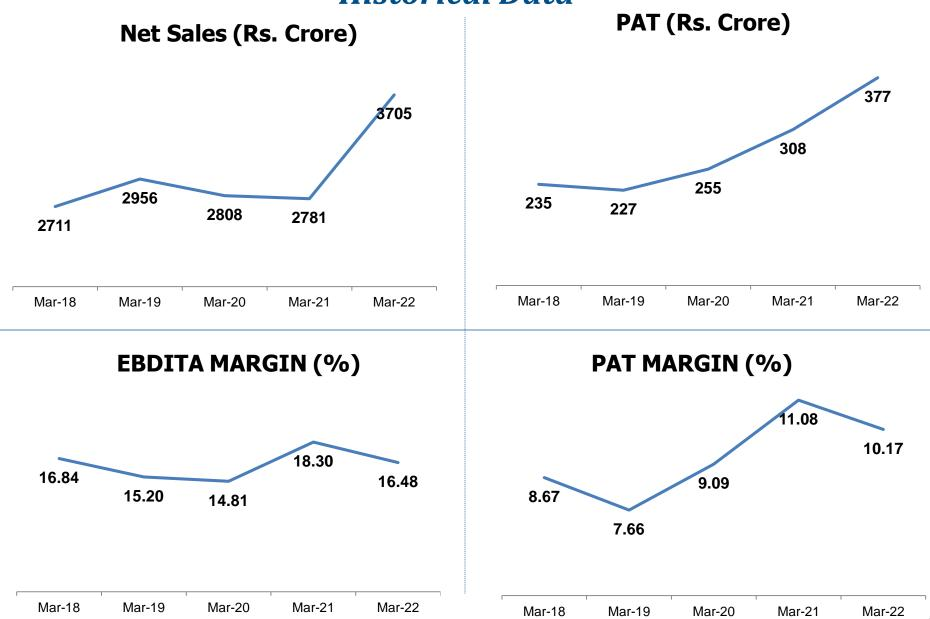
Rs./ Crores





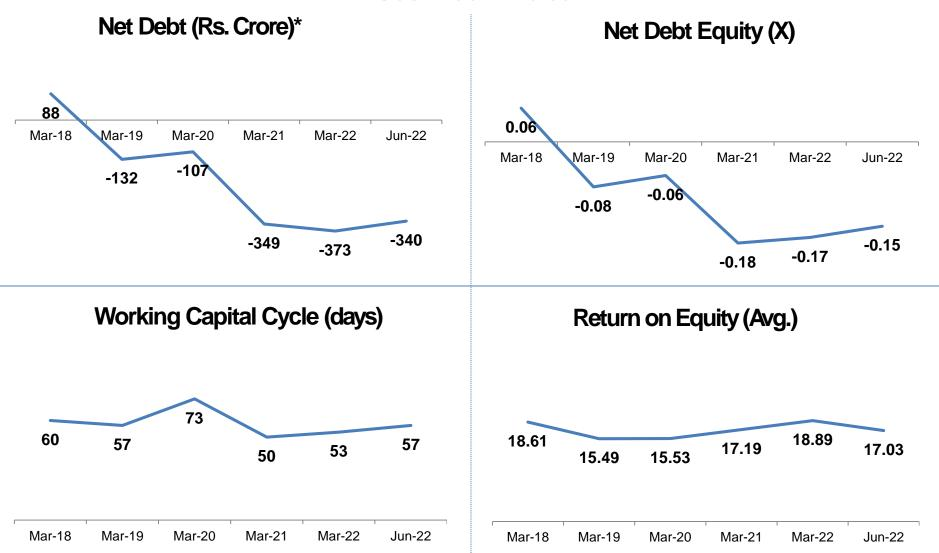


#### Historical Data





#### Historical Data



- Working capital days excludes capex creditors, capital advances and cash, cash equivalent & bank balance.
- For calculation of Mar-21 working capital days, only Q2,Q3 and Q4 FY21 sale has been considered



## Financial Highlights

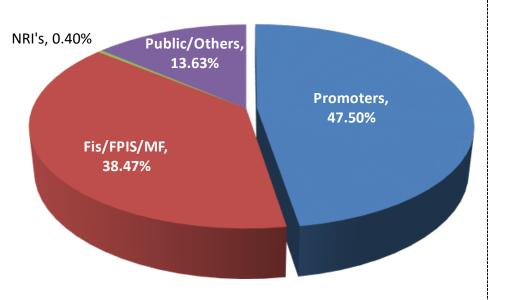
#### (Rs in Crore)

	Q1 FY23		Q1 FY22		Growth		FY 22		FY 21		Growth	
	Standalone	Consolidated										
Net Sales	913.95	1008.22	499.67	561.66	83%	80%	3299.38	3705.19	2523.20	2780.90	31%	33%
EBITDA	136.79	153.59	73.43	80.42	86%	91%	531.56	610.69	460.22	508.82	16%	20%
EBITDA MARGIN	14.97%	15.23%	14.70%	14.32%			16.11%	16.48%	18.24%	18.30%		
Depreciation	21.50	32.36	20.05	26.52	7%	22%	84.16	115.36	80.58	106.67	4%	8%
Other Income	12.27	8.09	9.52	6.00	29%	35%	43.77	27.57	38.25	21.30	14%	29%
Interest	2.05	3.61	1.35	3.02	52%	20%	6.12	12.73	5.08	10.71	20%	19%
Exceptional Items - loss (gain)												
Profit Before Tax	125.51	125.71	61.55	56.88	104%	121%	485.05	510.17	412.81	412.74	17%	24%
Tax Expense	32.16	32.75	15.68	15.42	105%	112%	122.71	127.43	104.86	103.84	17%	23%
Minority Interest		0.66		-1.60				5.76		0.85		
Profit After Tax	93.35	92.30	45.87	43.06	104%	114%	362.34	376.98	307.95	308.05	18%	22%
Cash Profit	114.85	124.66	65.92	69.58	74%	79%	446.50	492.34	388.53	414.72	15%	19%
Equity Share Capital	15.92	15.92	15.92	15.92			15.92	15.92	15.91	15.91		
EPS (Basic) (Rs.)	5.87	5.80	2.89	2.71	103%	113%	22.76	23.69	19.37	19.37	18%	22%

#### **Shareholding Pattern**

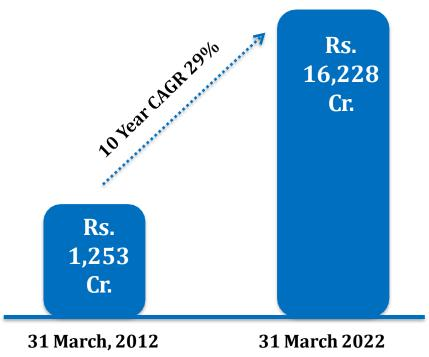
Equity Shares Outstanding – 159.20 millions

As on 31<sup>st</sup> March 2022



#### **Value Creation**

Market capitalization



Kajaria Ceramics is the largest manufacturer of ceramic/vitrified tiles in India and the 8<sup>th\*</sup> largest in the world. It has an annual capacity of 82.80 mn. sq. meters presently, distributed across eight plants - one at Sikandrabad in Uttar Pradesh, one at Gailpur and one at Malootana in Rajasthan, three at Morbi in Gujarat and one at Vijaywada and one at Srikalahasti in Andhra Pradesh

#### For further information, please visit <a href="www.kajariaceramics.com">www.kajariaceramics.com</a> or contact:

Mr. Sanjeev Agarwal, CFO

+91 11 26946409 (Board),

+91 11 41064110 (Direct)

Email: <a href="mailto:sanjeev@kajariaceramics.com">sanjeev@kajariaceramics.com</a>

Mrs. Pallavi Bhalla, GM Investor Relations

+91 11 26946409 (Board),

+91 11 40946552 (Direct)

Email: pallavibhalla@kajariaceramics.com

Disclaimer: Certain Statements in this document may be forward-looking within the meaning of applicable laws and regulations. And actual results might differ substantially from those expressed or implied. Such statements are subject to certain risks and uncertainties like regulatory changes, local political or economic developments, technological risks, and many other factors could causeour actual results to differ. Kajaria Ceramics Limited will not be in anyway responsible for anyaction taken based on such statements.

\*AsperCeramicWorldReview

